


Open Display Fridge 1913L

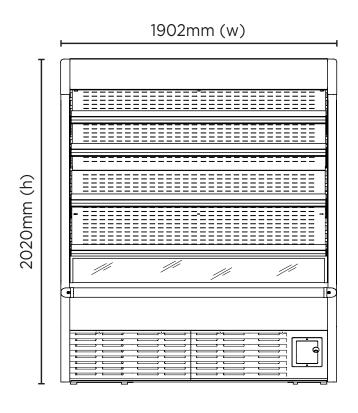
Open Displays

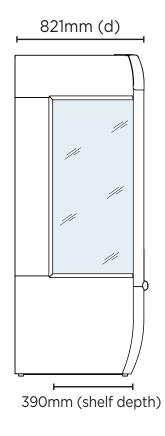




Open Display Fridge 1913L

Open Displays





SPECIFICATIONS				DIMENS	DIMENSIONS	
Model	Vision 180	Power Supply	Single Phase		External	
Part Number	3335276	Power Plug	1 x 15A		(mm)	
Unit Weight	310kg	Plug Location	Rear, bottom right	Width	1902	
Packaged Weight	320kg	Colour	White	Depth	821	
Temperature Range	0°C to +10°C	Internal Light	LED	Height	2020	
Max. Ambient Temp.	25°C	No. of Shelves per. Door	5			
Climate Class	3M1	incl. base	5		Internal	
Energy Consumption	26.6kWh/24h	Shelf Type	Adjustable		Internal (mm)	
GEMS Star Rating	3 Stars	Shelves Dimensions	1810(w) x 390(d) mm	Width	1820	
Refrigeration Capacity	2650W	Temp. Controller	Analogue			
Refrigerant	R507a	Air Curtain	Yes	Depth	595	
Current	13.6A	Castors	Yes	Height	1300	
Electrical Voltage	220-240V	Warranty	2 Years Parts & Labour			
Frequency	50Hz		Bromic Extra Care		Packaged (mm)	
				Width	2050	
				Depth	930	
				Height	2220	