HJ1SC



CATEGORY

PREPARATION COUNTERS

RANGE

Jade Sandwich Counter

UNIT

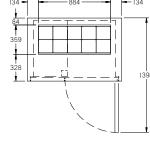
REFRIGERATOR

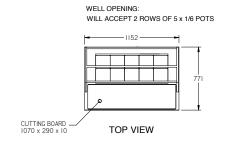
TYPE

SELF CONTAINED

DOORS

1

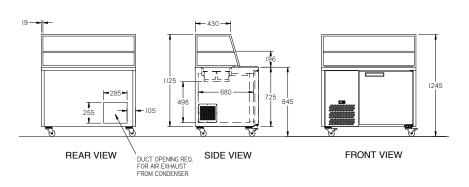












| SPECIFICATIO | NS | |
|---|---------------------|---|
| CAPACITY LITRES | | 250 |
| TEMPERATURE | | 1°C / 4°C |
| GN PANS 100 MM DEEP (INCLUDED) | | 10 X 1/6 |
| DIMENSIONS - W X D X H (ON CASTORS) MM | | 1152 W x 771 D x 845 H |
| WEIGHT UNPACKED (KG) | | 160 |
| STANDARD IN | CLUSIONS *** | |
| DOOR TYPE | | Standard: SD (Solid Door) Optional: DR (Drawer) |
| FINISH (INTERIOR & EXTERIOR EXCLUDING UNDER. STAINLESS STEEL INTERNAL FLOOR & PREP AREA) | | CB (White), CBB (Black), SS (Stainless Steel) |
| SHELVES/D00R | | 1 |
| ELECTRICAL | | |
| POWER SUPPLY | | 10 amp |
| FRIDGE MODELS | RUNNING AMPS | 3.8 |
| GAS TYPE | | |
| REFRIGERANT | SELF CONTAINED | R134a |
| | REMOTE (OPTIONAL) | R404a |
| REFRIGERATIO | ON WATTAGES FOR OPT | FIONAL REMOTE UNITS |
| REMOTE WATTAGES | | 600 @ -10°C SST |

^{***} For **OPTIONS** refer to the current Williams Price Guide